MATHEWS ELEMENTARY SCHOOL

2023-2024 SCHOOL PERFORMANCE PLAN



Student Success Goal

On English Language Arts (ELA) Smarter Balanced Assessment (SBAC), increase the Student Growth Percentile from 41 to 60 by 2026. Grow ELA SBAC overall proficiency from 21 to 41 by 2026. With annual growth in each measure at 7 percent.

To support students to achieve this goal, we will:

- 1. Develop walk-through schedule with area of focus for each week.
- 2. Revise walk-through form to target non-negotiables.
- 3. Implement walk-through system that includes a process for teachers to access immediate feedback.
- 4. Learning Facilitator, and English Learner (EL) Coach to develop system/schedule/structure for providing instructional coaching.
- 5. Schedule and implement staff instructional rounds/peer walk-throughs.

Student, Staff, and Family Partnerships Goal

Increase percentage of parent participation in the School Climate Survey from 55 to 110 responses. Increase Home visits from 47 to 57 visits during 2023-24 school year.

To support students and families to achieve this goal, we will:

- 1. Provide stronger encouragement to complete the Climate Survey through raffle incentives.
- 2. Set computers and iPads up in the lobby for parents to complete survey when they visit the school.
- 3. Provide incentives for parents to attend Parent Teacher Conferences.
- 4. Provide optional homework opportunities for students.
- 5. Increase the number of parent engagement academic opportunities and vary the times of day they are offered.

Resources for Parents and Families

Quick Tips for Parents and Families

Get involved! Contact Raquel Siordia for information about volunteering with our school.

Stay connected! Let the front office know if your phone number, email, or home address has changed.

Know your child's teachers! We are here to support your child's learning journey.

Resource Links

Infinite Campus Parent Portal

See your child's grades, assignments, attendance information and important updates.

www.washoeschools.net/ICparent

Family Resource Centers

Basic needs assistance, resource referrals, and help with accessing services like SNAP.

www.washoeschools.net/FRC

Care Solace

Free and confidential help to access mental health care providers in your community.

www.washoeschools.net/Care

Mathews Elementary





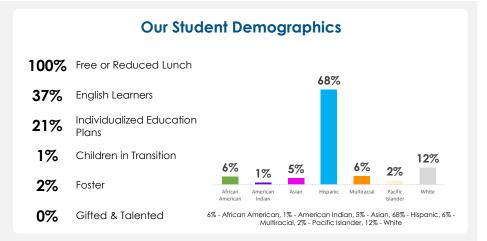
OUR WCSD PROMISE

We will know every student by NAME, STRENGTH AND NEED so they graduate prepared for the future they choose and we will deliver on this promise in partnership with our FAMILIES and COMMUNITY.



Total Enrollment

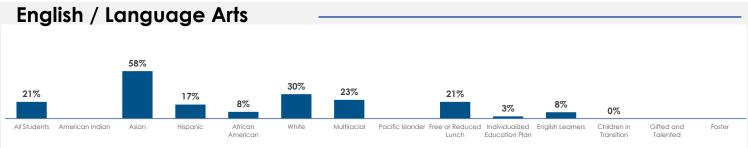
441



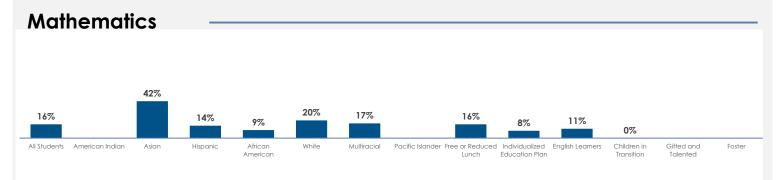


Smarter Balanced Assessment Percent Achieving 'At or Above' Standard





English / Language Arts: Percentage achieving "At or Above" standard (2022-2023): 21% - All Students, * - American Indian, 58% - Asian, 17% - Hispanic, 8% - African American, 30% - White, 23% - Multiracial, * - Pacific Islander, 21% - Free or Reduced Lunch, 3% - Individualized Education Plan, 8% - English Learners, 0% - Children in Transition, * - Gifted and Talented, * - Foster



Mathematics: Percentage achieving "At or Above" standard (2022-2023): 16% - All Students, * - American Indian, 42% - Asian, 14% - Hispanic, 9% - African American, 20% - White, 17% - Multiracial, * - Pacific Islander, 16% - Free or Reduced Lunch, 8% - Individualized Education Plan, 11% - English Learners, 0% - Children in Transition, * - Gifted and Talented, * - Foster



1%

Percentage of students achieving 'At or Above' Standard



7%

Percentage of students missing 10% or more of school days

Scan to see more data!



^{*} Data are intentionally left blank when the student population that makes up the data point are less than 10 (N < 10).